

UNITED STATES ENVIRONMENTAL PROTECTION AGENCY WASHINGTON, DC 20460

OFFICE OF CHEMICAL SAFETY AND POLLUTION PREVENTION

January 29, 2021

Jordan Moseley Regulatory Specialist Syngenta Crop Protection, LLC Post Office Box 18300 Greensboro, NC 27419-8300

Subject: Registration Review Label Mitigation for Prodiamine Product Name: BARRICADE 65WG HERBICIDE EPA Registration Number: 100-834 Application Dates: June 28, 2019 Decision Numbers: 552637

Dear Mr. Moseley:

The Agency, in accordance with the Federal Insecticide, Fungicide and Rodenticide Act (FIFRA), as amended, has completed reviewing all the information submitted with your application to support the Registration Review of the above referenced product in connection with the Prodiamine Interim Decision, and has concluded that your submission is acceptable. The label referred to above, submitted in connection with registration under FIFRA, as amended, is acceptable.

Should you wish to add/retain a reference to the company's website on your label, then please be aware that the website becomes labeling under the Federal Insecticide Fungicide and Rodenticide Act and is subject to review by the Agency. If the website is false or misleading, the product would be misbranded and unlawful to sell or distribute under FIFRA section 12(a)(1)(E). 40 CFR 156.10(a)(5) list examples of statements EPA may consider false or misleading. In addition, regardless of whether a website is referenced on your product's label, claims made on the website may not substantially differ from those claims approved through the registration process. Therefore, should the Agency find or if it is brought to our attention that a website contains false or misleading statements or claims substantially differing from the EPA approved registration, the website will be referred to the EPA's Office of Enforcement and Compliance.

A copy of your label stamped "Accepted" is enclosed. Products shipped after 12 months from the date of this amendment must bear the new revised label. Your release for shipment of the product bearing the amended label constitutes acceptance of these conditions. If these conditions are not complied with, the registration will be subject to cancellation in accordance with FIFRA section 6.

Page 2 of 2 EPA Reg. No. 100-834 Decision No. 552637

If you have any questions about this letter, please contact DeMariah Koger by phone at 703-347-0425, or via email at <u>koger.demariah@epa.gov</u>.

Sincerely,

2.

Linda Arrington, Branch Chief Risk Management and Implementation Branch 4 Pesticide Re-Evaluation Division Office of Pesticide Programs

Enclosure

[MASTER]

PRODIAMINE GROUP 3 HERBICIDE

Barricade[®] 65WG

Herbicide

For preemergence control of grass and broadleaf weeds in:

- Established turfgrasses (excluding golf course putting greens), lawns and sod nurseries
- Container, field-grown, and landscape ornamentals
- Conifer and hardwood seedling nurseries
- Established perennials and wildflower plantings
- Non-crop areas, including plantings on managed rights-of-way for transportation systems and utilities (including, roadways, roadsides, railways and equipment yards)
- Facilities including substations, tank farms, pumping stations, parking and storage areas, and ungrazed fence rows
- Christmas tree farms

Active Ingredient:	
Prodiamine*	
Other Ingredients:	35.0%
Total:	100.0%

*CAS No. 29091-21-2

KEEP OUT OF REACH OF CHILDREN.

CAUTION

See additional precautionary statements and directions for use inside booklet.

EPA Reg. No. 100-834

EPA Est.

3 pounds 10 pounds 80 pounds Net Contents

ACCEPTED

Jan 29, 2021

Under the Federal Insecticide, Fungicide and Rodenticide Act as amended, for the pesticide registered under EPA Reg. No. 100-834

If in eyes Hold eye open and rinse slowly and gently with water for 15-20 minutes. Remove contact lenses, if present, after the first 5 minutes, then continue rinsing eye. Call a poison control center or doctor for treatment advice. If on skin or clothing Take off contaminated clothing. Call a poison control center or doctor for treatment advice. Call a poison control center or doctor for treatment advice. If inhaled If person is not breathing, call 911 or an ambulance, then give artificial respiration, preferably by mouth-to-mouth, if possible. Call a poison control center or doctor for treatment advice. If swallowed Call a poison control center or doctor for treatment advice. Call a poison control center or doctor for treatment advice. Call a poison control center or doctor for treatment advice. If swallowed Call a poison control center or doctor for treatment advice. Call a poison control center or doctor immediately for treatment advice. Bo not induce vomiting unless told to do so by the poison control center or doctor. Do not give anything by mouth to an unconscious person. Have the product container or label with you when calling a poison control center or doctor, or going for treatment. HOT LINE NUMBER <th></th> <th>FIRST AID</th>		FIRST AID		
continue rinsing eye. • Call a poison control center or doctor for treatment advice. If on skin or clothing • Take off contaminated clothing. • Rinse skin immediately with plenty of water for 15-20 minutes. • Call a poison control center or doctor for treatment advice. If inhaled • Move person to fresh air. • If person is not breathing, call 911 or an ambulance, then give artificial respiration, preferably by mouth-to-mouth, if possible. • Call a poison control center or doctor for treatment advice. If swallowed • Call a poison control center or doctor immediately for treatment advice. If swallowed • Call a poison control center or doctor immediately for treatment advice. • Have person sip a glass of water if able to swallow. • Do not induce vomiting unless told to do so by the poison control center or doctor. • Do not give anything by mouth to an unconscious person. Have the product container or label with you when calling a poison control center or doctor, or going for treatment. HOT LINE NUMBER For 24-Hour Medical Emergency Assistance (Human or Animal) or Chemical Emergency Assistance (Spill, Leak, Fire, or Accident) Call	If in eyes			
If on skin or clothing • Take off contaminated clothing. Rinse skin immediately with plenty of water for 15-20 minutes. • Call a poison control center or doctor for treatment advice. If inhaled • Move person to fresh air. • If person is not breathing, call 911 or an ambulance, then give artificial respiration, preferably by mouth-to-mouth, if possible. • Call a poison control center or doctor for treatment advice. • Call a poison control center or doctor for treatment advice. If swallowed • Call a poison control center or doctor immediately for treatment advice. • Have person sip a glass of water if able to swallow. • Do not induce vomiting unless told to do so by the poison control center or doctor, or going for treatment. Have the product container or label with you when calling a poison control center or doctor, or going for treatment. • HOT LINE NUMBER For 24-Hour Medical Emergency Assistance (Spill, Leak, Fire, or Accident) Call • Call		A THE PROPERTY OF THE PROPERTY OF THE PROPERTY OF THE PROPERTY OF THE THE PROPERTY OF THE THE PROPERTY OF THE		
clothing • Rinse skin immediately with plenty of water for 15-20 minutes. • Call a poison control center or doctor for treatment advice. If inhaled • Move person to fresh air. • If person is not breathing, call 911 or an ambulance, then give artificial respiration, preferably by mouth-to-mouth, if possible. • Call a poison control center or doctor for treatment advice. If swallowed • Call a poison control center or doctor immediately for treatment advice. • Have person sip a glass of water if able to swallow. • Do not induce vomiting unless told to do so by the poison control center or doctor. • Do not give anything by mouth to an unconscious person. • Have the product container or label with you when calling a poison control center or doctor, or going for treatment. HOT LINE NUMBER For 24-Hour Medical Emergency Assistance (Human or Animal) or Chemical Emergency Assistance (Spill, Leak, Fire, or Accident) Call		Call a poison control center or doctor for treatment advice.		
 Call a poison control center or doctor for treatment advice. If inhaled Move person to fresh air. If person is not breathing, call 911 or an ambulance, then give artificial respiration, preferably by mouth-to-mouth, if possible. Call a poison control center or doctor for treatment advice. If swallowed Call a poison control center or doctor immediately for treatment advice. Have person sip a glass of water if able to swallow. Do not induce vomiting unless told to do so by the poison control center or doctor. Do not give anything by mouth to an unconscious person. Have the product container or label with you when calling a poison control center or doctor, or going for treatment. HOT LINE NUMBER For 24-Hour Medical Emergency Assistance (Human or Animal) or Chemical Emergency Assistance (Spill, Leak, Fire, or Accident) Call	If on skin or	Take off contaminated clothing.		
If inhaled • Move person to fresh air. • If person is not breathing, call 911 or an ambulance, then give artificial respiration, preferably by mouth-to-mouth, if possible. • Call a poison control center or doctor for treatment advice. If swallowed • Call a poison control center or doctor immediately for treatment advice. • Have person sip a glass of water if able to swallow. • Do not induce vomiting unless told to do so by the poison control center or doctor. • Do not give anything by mouth to an unconscious person. Have the product container or label with you when calling a poison control center or doctor, or going for treatment. HOT LINE NUMBER For 24-Hour Medical Emergency Assistance (Human or Animal) or Chemical Emergency Assistance (Spill, Leak, Fire, or Accident) Call	clothing	Rinse skin immediately with plenty of water for 15-20 minutes.		
 If person is not breathing, call 911 or an ambulance, then give artificial respiration, preferably by mouth-to-mouth, if possible. Call a poison control center or doctor for treatment advice. Call a poison control center or doctor immediately for treatment advice. Have person sip a glass of water if able to swallow. Do not induce vomiting unless told to do so by the poison control center or doctor. Do not give anything by mouth to an unconscious person. Have the product container or label with you when calling a poison control center or doctor, or going for treatment. HOT LINE NUMBER For 24-Hour Medical Emergency Assistance (Human or Animal) or Chemical Emergency Assistance (Spill, Leak, Fire, or Accident) Call		Call a poison control center or doctor for treatment advice.		
artificial respiration, preferably by mouth-to-mouth, if possible. • Call a poison control center or doctor for treatment advice. • Call a poison control center or doctor immediately for treatment advice. • Have person sip a glass of water if able to swallow. • Do not induce vomiting unless told to do so by the poison control center or doctor. • Do not give anything by mouth to an unconscious person. Have the product container or label with you when calling a poison control center or doctor, or going for treatment. HOT LINE NUMBER For 24-Hour Medical Emergency Assistance (Human or Animal) or Chemical Emergency Assistance (Spill, Leak, Fire, or Accident) Call	If inhaled	Move person to fresh air.		
If swallowed • Call a poison control center or doctor immediately for treatment advice. • Have person sip a glass of water if able to swallow. • Do not induce vomiting unless told to do so by the poison control center or doctor. • Do not give anything by mouth to an unconscious person. Have the product container or label with you when calling a poison control center or doctor, or going for treatment. HOT LINE NUMBER For 24-Hour Medical Emergency Assistance (Human or Animal) or Chemical Emergency Assistance (Spill, Leak, Fire, or Accident) Call				
 advice. Have person sip a glass of water if able to swallow. Do not induce vomiting unless told to do so by the poison control center or doctor. Do not give anything by mouth to an unconscious person. Have the product container or label with you when calling a poison control center or doctor, or going for treatment. HOT LINE NUMBER For 24-Hour Medical Emergency Assistance (Human or Animal) or Chemical Emergency Assistance (Spill, Leak, Fire, or Accident) Call		Call a poison control center or doctor for treatment advice.		
Do not induce vomiting unless told to do so by the poison control center or doctor. Do not give anything by mouth to an unconscious person. Have the product container or label with you when calling a poison control center or doctor, or going for treatment. HOT LINE NUMBER For 24-Hour Medical Emergency Assistance (Human or Animal) or Chemical Emergency Assistance (Spill, Leak, Fire, or Accident) Call	If swallowed			
center or doctor. Do not give anything by mouth to an unconscious person. Have the product container or label with you when calling a poison control center or doctor, or going for treatment. HOT LINE NUMBER For 24-Hour Medical Emergency Assistance (Human or Animal) or Chemical Emergency Assistance (Spill, Leak, Fire, or Accident) Call		 Have person sip a glass of water if able to swallow. 		
Do not give anything by mouth to an unconscious person. Have the product container or label with you when calling a poison control center or doctor, or going for treatment. HOT LINE NUMBER For 24-Hour Medical Emergency Assistance (Human or Animal) or Chemical Emergency Assistance (Spill, Leak, Fire, or Accident) Call				
Have the product container or label with you when calling a poison control center or doctor, or going for treatment. HOT LINE NUMBER For 24-Hour Medical Emergency Assistance (Human or Animal) or Chemical Emergency Assistance (Spill, Leak, Fire, or Accident) Call				
doctor, or going for treatment. HOT LINE NUMBER For 24-Hour Medical Emergency Assistance (Human or Animal) or Chemical Emergency Assistance (Spill, Leak, Fire, or Accident) Call	Have the product			
HOT LINE NUMBER For 24-Hour Medical Emergency Assistance (Human or Animal) or Chemical Emergency Assistance (Spill, Leak, Fire, or Accident) Call	10 M			
For 24-Hour Medical Emergency Assistance (Human or Animal) or Chemical Emergency Assistance (Spill, Leak, Fire, or Accident) Call				
Chemical Emergency Assistance (Spill, Leak, Fire, or Accident) Call	For 24			
Call				
1_800_888_8372				
1-000-000-0312		1-800-888-8372		

PRECAUTIONARY STATEMENTS

Hazards to Humans and Domestic Animals

CAUTION

Harmful if inhaled or absorbed through the skin. Avoid contact with skin, eyes, or clothing. Avoid breathing dust. Prolonged or frequently repeated skin contact may cause allergic reactions in some individuals.

Personal Protective Equipment (PPE)

WPS USES:

Applicators and other handlers (other than mixers and loaders) who handle this pesticide for any use covered by the Worker Protection Standard (40 CFR part 170) — in general, agricultural-plant uses are covered — must wear:

- Long-sleeved shirt and long pants
- Chemical-resistant gloves such as butyl rubber >14 mils, or neoprene rubber >14 mils, or nitrile rubber >14 mils
- Shoes plus socks

Mixers and Loaders must wear:

- Long-sleeved shirt and long pants
- Chemical-resistant gloves such as butyl rubber >14 mils, or neoprene rubber >14 mils, or nitrile rubber >14 mils
- Shoes plus socks

NON-WPS USES:

Mixers and loaders who handle this pesticide for any use NOT covered by the Worker Protection Standard (40 CFR part 170) — in general, only agricultural-plant uses are covered by the WPS — must wear:

Waterproof gloves

Follow manufacturer's instructions for cleaning/maintaining PPE. If no such instructions for washables, use detergent and hot water. Keep and wash PPE separately from other laundry.

Engineering Control Statements

When handlers use closed systems or enclosed cabs in a manner that meets the requirements listed in the Worker Protection Standard (WPS) for agricultural pesticides [40 CFR 170.240 (d)(4-6)], the handler PPE requirements may be reduced or modified as specified in the WPS.

User Safety Recommendations

Users should:

- Wash hands before eating, drinking, chewing gum, using tobacco, or using the toilet.
- Remove clothing immediately if pesticide gets inside. Then wash thoroughly and put on clean clothing.
- After handling this product, immediately wash the outside of gloves before removing them, then remove gloves and all other PPE. Immediately wash thoroughly and change into clean clothing.

Environmental Hazards

This product has low solubility in water. At the limit of solubility, this product is not toxic to fish. However, at concentrations substantially above the level of water solubility, it may be toxic to fish. Do not apply directly to water, to areas where surface water is present, or to intertidal areas below the mean high water mark. Drift and runoff from treated areas may be hazardous to aquatic organisms in adjacent sites. Do not contaminate water when disposing of equipment wash water.

NON-TARGET ORGANISM ADVISORY STATEMENT: This product is toxic to plants and may adversely impact the forage and habitat of non-target organisms, including pollinators, in areas adjacent to the treated site. Protect the forage and habitat of nontarget organisms by following label directions intended to minimize spray drift.

CONDITIONS OF SALE AND LIMITATION OF WARRANTY AND LIABILITY

NOTICE: Read the entire Directions for Use and Conditions of Sale and Limitation of Warranty and Liability before buying or using this product. If the terms are not acceptable, return the product at once, unopened, and the purchase price will be refunded.

The Directions for Use of this product must be followed carefully. It is impossible to eliminate all risks inherently associated with the use of this product. Crop injury, ineffectiveness or other unintended consequences may result because of such factors as manner of use or application, weather or crop conditions, presence of other materials or other influencing factors in the use of the product, which are beyond the control of SYNGENTA CROP PROTECTION, LLC or Seller. To the extent permitted by applicable law, Buyer and User agree to hold SYNGENTA and Seller harmless for any claims relating to such factors.

SYNGENTA warrants that this product conforms to the chemical description on the label and is reasonably fit for the purposes stated in the Directions for Use, subject to the inherent risks referred to above, when used in accordance with directions under normal use conditions. To the extent permitted by applicable law: (1) this warranty does not extend to the use of the product contrary to label instructions, under conditions not reasonably foreseeable to or beyond the control of Seller or SYNGENTA, and (2) Buyer and User assume the risk of any such use. TO THE EXTENT PERMITTED BY APPLICABLE LAW, SYNGENTA MAKES NO WARRANTIES OF MERCHANTABILITY OR OF FITNESS FOR A PARTICULAR PURPOSE NOR ANY OTHER EXPRESS OR IMPLIED WARRANTY EXCEPT AS WARRANTED BY THIS LABEL.

To the extent permitted by applicable law, in no event shall SYNGENTA or Seller be liable for any incidental, consequential or special damages resulting from the use or handling of this product. TO THE EXTENT PERMITTED BY APPLICABLE LAW, THE EXCLUSIVE REMEDY OF THE USER OR BUYER, AND THE EXCLUSIVE LIABILITY OF SYNGENTA AND SELLER FOR ANY AND ALL CLAIMS, LOSSES, INJURIES OR DAMAGES (INCLUDING CLAIMS BASED ON BREACH OF WARRANTY, CONTRACT, NEGLIGENCE, TORT, STRICT LIABILITY OR OTHERWISE) RESULTING FROM THE USE OR HANDLING OF THIS PRODUCT, SHALL BE THE RETURN OF THE PURCHASE PRICE OF THE PRODUCT OR, AT THE ELECTION OF SYNGENTA OR SELLER, THE REPLACEMENT OF THE PRODUCT.

SYNGENTA and Seller offer this product, and Buyer and User accept it, subject to the foregoing Conditions of Sale and Limitations of Warranty and Liability, which may not be modified except by written agreement signed by a duly authorized representative of SYNGENTA.

DIRECTIONS FOR USE

It is a violation of Federal law to use this product in a manner inconsistent with its labeling.

Do not apply this product in a way that will contact workers or other persons, either directly or through drift. Only protected handlers may be in the area during application. For any requirements specific to your State or Tribe, consult the agency responsible for pesticide regulation.

AGRICULTURAL USE REQUIREMENTS

Use this product only in accordance with its labeling and with the Worker Protection Standard, 40 CFR part 170. This Standard contains requirements for the protection of agricultural workers on farms, forests, nurseries, and greenhouses, and handlers of agricultural pesticides. It contains requirements for training, decontamination, notification, and emergency assistance. It also contains specific instructions and exceptions pertaining to the statements on this label about personal protective equipment (PPE) and restricted-entry interval. The requirements in this box only apply to uses of this product that are covered by the Worker Protection Standard.

Do not enter or allow worker entry into treated areas during the restricted-entry interval (REI) of 12 hours.

Exception: If the product is soil-injected or soil-incorporated, the Worker Protection Standard, under certain circumstances, allows workers to enter the treated area if there will be no contact with anything that has been treated.

PPE required for early entry to treated areas that is permitted under the Worker Protection Standard and that involves contact with anything that has been treated, such as plants, soil, or water, is:

- Coveralls
- Chemical-resistant gloves such as butyl rubber >14 mils, or neoprene rubber >14 mils, or nitrile rubber >14 mils
- Shoes plus socks

Water Soluble Packets

This box contains Barricade 65WG in 0.5 lb water soluble packets. These packets are designed to be dropped, unopened, into the spray tank.

Do not remove water soluble packets from container except for immediate use. Reseal the outer container after use.

GENERAL INFORMATION

WHERE TO USE

Barricade 65WG is a preemergence herbicide that provides residual control of many grass and broadleaf weeds in:

- Established turfgrasses (excluding golf course putting greens), lawns and sod nurseries
- Container, field-grown, and landscape ornamentals
- Conifer and hardwood seedling nurseries
- Established perennials and wildflower plantings
- Non-crop areas, including plantings on managed rights-of-way for transportation systems and utilities (including, roadways, roadsides, railways and equipment yards)
- Facilities including substations, tank farms, pumping stations, parking and storage areas, and ungrazed fence rows
- Christmas tree farms

HOW BARRICADE 65WG WORKS

Barricade 65WG controls susceptible weeds by preventing growth and development of newly germinated weed seeds. Weed control is most effective when Barricade 65WG is activated by at least 0.5 inch of rainfall or irrigation or shallow incorporation (1 to 2 inches) before weed seeds germinate and within 14 days following application.

WEED RESISTANCE MANAGEMENT

PRODIAMINE GROUP 3 HERBICIDE

For resistance management, Barricade 65WG is a Group 3 herbicide. Any weed population may contain or develop plants naturally resistant to Barricade 65WG and other Group 3 herbicides. The resistant biotypes may dominate the weed population if these herbicides are used repeatedly in the same field. Appropriate resistance management strategies should be followed.

To delay herbicide resistance take one or more of the following steps:

- Rotate the use of Barricade 65WG or other Group 3 herbicides within a growing season sequence or among growing seasons with different herbicide groups that control the same weeds in a field.
- Use tank mixtures with herbicides from a different group if such use is permitted; where information on resistance in target weed species is available, use the less

resistance-prone partner at a rate that will control the target weed(s) equally as well as the more resistance-prone partner. Consult your local extension service or certified crop advisor if you are unsure as to which active ingredient is currently less prone to resistance.

- Adopt an integrated weed-management program for herbicide use that includes scouting and uses historical information related to herbicide use and crop rotation, and that considers tillage (or other mechanical control methods), cultural (e.g., higher crop seeding rates; precision fertilizer application method and timing to favor the crop and not the weeds), biological (weed-competitive crops or varieties) and other management practices.
- Scout after herbicide application to monitor weed populations for early signs of resistance development. Indicators of possible herbicide resistance include: (1) failure to control a weed species normally controlled by the herbicide at the dose Page 8 of 18 applied, especially if control is achieved on adjacent weeds; (2) a spreading patch of non-controlled plants of a particular weed species; (3) surviving plants mixed with controlled individuals of the same species. If resistance is suspected, prevent weed seed production in the affected area by an alternative herbicide from a different group or by a mechanical method such as hoeing or tillage. Prevent movement of resistant weed seeds to other fields by cleaning harvesting and tillage equipment when moving between fields, and planting clean seed.
- If a weed pest population continues to progress after treatment with this product, discontinue use of this product, and switch to another management strategy or herbicide with a different mode of action, if available.
- Contact your local extension specialist or certified crop advisors for additional pesticide resistance-management and/or integrated weed-management recommendations for specific crops and weed biotypes.
- For further information or to report suspected resistance, contact Syngenta Crop Protection at 1-800-334-9481.

USE PRECAUTIONS

- Do not graze or feed livestock forage cut from areas treated with Barricade 65WG.
- Do not apply Barricade 65WG to plants that will be consumed for food use.
- Follow all applicable directions, restrictions, and precautions on the labels of EPA-registered tank mix partners.
- Do not blend Barricade 65WG onto dry fertilizer or any other granular material.
- **Chemigation:** Do not apply this product through any type of irrigation system unless instructed otherwise in this label.
- Do not apply aerially.

• Do not apply to golf course putting greens.

SPRAY DRIFT ADVISORIES

THE APPLICATOR IS RESPONSIBLE FOR AVOIDING OFF-SITE SPRAY DRIFT. BE AWARE OF NEARBY NON-TARGET SITES AND ENVIRONMENTAL CONDITIONS.

IMPORTANCE OF DROPLET SIZE

An effective way to reduce spray drift is to apply large droplets. Use the largest droplets that provide target pest control. While applying larger droplets will reduce spray drift, the potential for drift will be greater if applications are made improperly or under unfavorable environmental conditions.

Controlling Droplet Size – Ground Boom

- Volume Increasing the spray volume so that larger droplets are produced will reduce spray drift. Use the highest practical spray volume for the application. If a greater spray volume is needed, consider using a nozzle with a higher flow rate.
- Pressure Use the lowest spray pressure recommended for the nozzle to produce the target spray volume and droplet size.
- Spray Nozzle Use a spray nozzle that is designed for the intended application. Consider using nozzles designed to reduce drift.

BOOM HEIGHT – Ground Boom

For ground equipment, the boom should remain level with the crop and have minimal bounce.

SHIELDED SPRAYERS

Shielding the boom or individual nozzles can reduce spray drift. Consider using shielded sprayers. Verify that the shields are not interfering with the uniform deposition of the spray on the target area.

TEMPERATURE AND HUMIDITY

When making applications in hot and dry conditions, use larger droplets to reduce effects of evaporation.

TEMPERATURE INVERSIONS

Drift potential is high during a temperature inversion. Temperature inversions are characterized by increasing temperature with altitude and are common on nights with limited cloud cover and light to no wind. The presence of an inversion can be indicated by ground fog or by the movement of smoke from a ground source or an aircraft smoke generator. Smoke that layers and moves laterally in a concentrated cloud (under low wind conditions) indicates an inversion, while smoke that moves upward and rapidly dissipates indicates good vertical air mixing. Avoid applications during temperature inversions.

WIND

Drift potential generally increases with wind speed. AVOID APPLICATIONS DURING GUSTY WIND CONDITIONS.

Applicators need to be familiar with local wind patterns and terrain that could affect spray drift.

Boomless Ground Applications:

 Setting nozzles at the lowest effective height will help to reduce the potential for spray drift.

Handheld Technology Applications:

• Take precautions to minimize spray drift

NEW PLANTINGS, REPLANTING, AND ROTATIONAL PLANTINGS

Nursery, landscape, or non-crop land areas treated with Barricade 65WG should be rotated only to ornamental species listed on this label for 1 year following application unless the following test has shown species safety:

Before planting a species not listed on this label, it is recommended that several test strips of an indicator plant such as wheat, sorghum, or corn be sown into the treated area. If the indicator plants germinate and grow normally to a height of 12 inches with normal root development, it is safe to plant.

In areas disturbed by new plantings or replanting of labeled species, it may be necessary to retreat exposed soil to maintain satisfactory weed control.

MIXING AND APPLICATION PROCEDURES

MIXING

Barricade 65WG must be mixed thoroughly in the spray tank to ensure uniform application. Follow these steps:

- 1. Fill the spray tank ¼ full with clean water or fluid fertilizer only.
- 2. Start agitation and check to ensure it is working properly.
- 3. Add Barricade 65WG directly into the tank.
- 4. Add the rest of the carrier to obtain the final spray volume.
- 5. A spray colorant may be used with Barricade 65WG to mark areas as they are treated. This will improve application accuracy by minimizing swath skips and overlaps.

- 6. Maintain vigorous agitation in the spray tank before and during the application. This will ensure a well-mixed spray suspension.
- 7. Do not allow spray suspension to dry in the tank. Thoroughly clean the sprayer after use by flushing the system with water containing a detergent. Refer to the **Pesticide Disposal** section of this label for waste disposal.

MIXING (For water soluble packets)

Barricade 65WG must be mixed thoroughly in the spray tank to ensure uniform application. Follow these steps:

- 1. Settling of product can occur during shipment. Wearing chemical-resistant gloves, "fluff" product like a pillow to improve distribution of product and help speed dissolving process.
- 2. Fill the spray tank ¼ full with clean water only.
- 3. Start agitation and check to insure it is working properly.
- 4. Add water soluble packets of Barricade 65WG and any other tank mix partners that are packaged in water soluble bags directly into the tank.
- 5. Allow packets to dissolve completely before adding any fertilizer additives and the rest of the water to obtain the final spray volume.
- 6. If liquid fertilizer is the primary carrier, dissolve Barricade 65WG packets in a separate mixing vat at a minimum of one quart clean water to each pound of Barricade 65WG. Dissolve packets completely in vat before adding to spray tank.
- 7. Maintain vigorous agitation in the spray tank before and during the application. This will ensure a well-mixed spray suspension.
- 8. A spray colorant may be used with Barricade 65WG to mark areas as they are treated. This will improve application accuracy by minimizing swath skips and overlaps.
- 9. Thoroughly clean the sprayer after use by flushing the system with water containing a detergent.
- 10. Refer to **Pesticide Disposal** section of this label for waste disposal. Do not allow spray suspension to dry in the tank.

TANK MIXING BARRICADE 65WG

Barricade 65WG may be tank mixed with certain other EPA-registered herbicides to provide a broader spectrum of weed control or to control emerged weeds. Refer to the specific directions for use for tank mix partners, and consult the label(s) of the individual tank mix partner(s) for use rate, application timing, weeds controlled, and specific precautions and/or restrictions. Tank mixes are permitted only in states where the tank mix partner(s) are registered for the application site and the turf and ornamental species listed. When using Barricade 65WG in a tank mixture with other pesticides, observe the most restrictive label limitations and precautions on the labels of the products used.

Before tank mixing with other pesticides not named on this label compatibility must be tested. See the **Compatibility Test** section.

COMPATIBILITY TEST

Before mixing Barricade 65WG with other pesticides in the spray tank, test the compatibility by mixing all components (carrier and pesticide products) in a small container in proportionate quantities. For example, a 1-qt jar would be 1/100 the volume of a 25 gal/A spray rate. At 1 lb/A the Barricade 65WG rate would be proportional to 4.5 g per quart. Add approximately 1.5 teaspoons to a quart of water. Calculate amounts for other products based on rate per acre. An approximate volume would be 1.5 teaspoons for each lb/A of a dry formulation and 0.5 teaspoons for each pt/A of a liquid formulation (see following table).

Amount of Component to Add to One Quart Jar of Spray Carrier (Assuming Carrier Volume of 25 gal/A)

	Rate Per		
Component Formulations	Acre	1,000 Sq Ft	Level Teaspoons
Barricade 65WG	1.0 lb	0.4 oz	1.5
Dry Tank Mix Partners	1.0 lb	0.4 oz	1.5
Liquid Tank Mix Partners	1.0 pt	0.4 oz	0.5

If components do not ball-up or form flakes, sludge, gels, oily films or layers, then the mixture is compatible. Incompatibility will usually occur within 5 minutes after mixing. If the components are not compatible, a compatibility agent must be added to the tank mixture. Rerun the test to determine if the mixture is suitable after addition of the compatibility agent. If components are still not compatible, do not tank mix.

MIXING ORDER FOR TANK MIXTURES

Notes: (1) When mixing Barricade 65WG with other components (carrier and partner pesticide products), allow products to completely dissolve between steps. This is key when tank mixing with ester formulations. (2) Maintain agitation throughout mixing and application of the mixture.

Add the products to the spray tank in the following order:

- 1. Add products packaged in water-soluble bags first. Agitate the tank mixture. Allow the water-soluble bags to completely dissolve and the product to disperse before adding any other tank mix partner.
- 2. Then add water-dispersible granules (WDG or WG formulations) and wettable powders (WP formulations). Add wettable powders to the tank as agitation continues. Allow the product to disperse completely before other products are added.

- 3. Add spray adjuvants and spray markers. Read the adjuvant's label first and use only those adjuvants approved for application to turf and ornamentals.
- 4. Add flowable liquids (FL) or suspension concentrates (SC).
- 5. Add emulsifiable concentrates (EC) last.

APPLICATION

Apply Barricade 65WG in a minimum of 20 gal/A (0.5 gal/1,000 sq ft) of carrier (water and/or fluid fertilizer) using a calibrated, low-pressure sprayer with 50-mesh or coarser screens. A broadcast boom or handheld wand designed for herbicide or insecticide application will provide the best results. Select nozzle pressure and gallonage to provide complete coverage.

SPECIFIC USE DIRECTIONS

ESTABLISHED TURF

Barricade 65WG is a preemergence herbicide that, when properly applied, will control certain grass and broadleaf weeds listed on this label in established turfgrasses including:

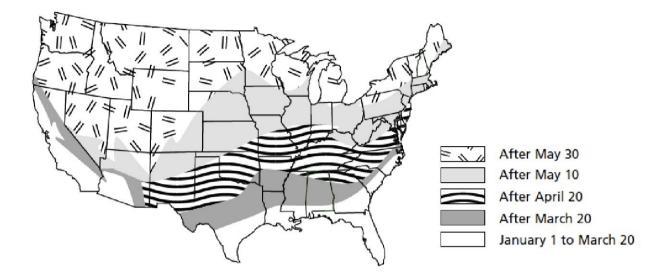
- Golf courses excluding putting greens
- Lawns
- Sod nurseries

The maximum amount of Barricade 65WG that may be applied per year is given for each turfgrass species in the **Annual Use Rates - Turfgrass** section of this label.

For optimum weed control, Barricade 65WG should be activated by at least 0.5 inch of rainfall or irrigation before weed seeds germinate and within 14 days following application. See the map below for approximate crabgrass seed germination dates.

Crabgrass Seed Germination Dates

Approximate Date



Use Precautions – Turfgrass

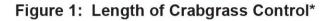
- Do not apply Barricade 65WG to areas where dichondra, colonial bentgrass, velvet bentgrass, or annual bluegrass (*Poa annua*) are desirable species.
- Do not cut (harvest) treated sod before 90 days after application. To avoid turfgrass injury, do not apply to newly set sod until the sod has rooted and exposed edges have filled in.
- To avoid turfgrass injury, do not apply Barricade 65WG to turf stressed by conditions such as drought, low fertility, or pest damage.
- Disturbing the herbicide barrier with cultural practices such as disking may result in reduced weed control.
- Do not apply Barricade 65WG to golf course putting greens.
- If the depth of the creeping bentgrass root system becomes shallow and root tips contact Barricade-treated soil, new root formation may be inhibited. Mowing height can affect the depth of a plant's root system. To avoid this, do not apply Barricade 65WG to creeping bentgrass less than 0.5 inch in height.

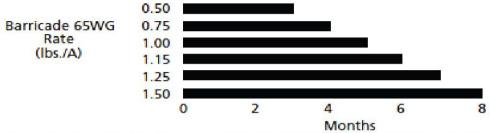
Application Timing and Rate - Turfgrass

Barricade 65WG may be applied as a single application or in sequential applications to control weeds germinating throughout the year. All applications should be made before

target weeds germinate. Barricade 65WG will not control weeds that have already emerged.

The amount of Barricade 65WG to apply depends upon: 1) the length of weed control desired (the higher the application rate, the longer the control; see Figure 1), 2) the turf species, and 3) the maximum amount which is applied to the turf species per calendar year (see Table 1).





*Length of control varies by region. This table is an average for planning purposes.

Annual Use Rates – Turfgrass

Barricade 65WG can be applied to the turfgrass species listed in the following table. Do not apply more than the highest rate listed for each species in a calendar year.

Table 1: Maximum Application Rate of Barricade 65WG per Calendar Year for Turfgrass Species¹

Turaf Orașeie e		Oz product/	Area treated per water soluble
Turf Species	Lb product/A	1,000 sq ft	packet (sq ft)
Bermudagrass ²	1.0-2.3 ¹	0.36-0.83	22,000-9,600
Bahiagrass			
Centipedegrass			
Kikuyugrass			
Seashore Paspalum			
St. Augustinegrass ³			
Tall Fescue (including turf-type)			
Zoysiagrass			
Buffalograss	0.5-1.50 ¹	0.185-0.55	44,000-14,700
Kentucky Bluegrass			
Perennial Ryegrass			
Fine Fescue	0.5-1.15 ¹	0.185-0.42	44,000-19,100
Creeping Bentgrass (0.5 inches	0.5-1.00 ¹	0.185-0.37	44,000-22,000
or more in height) ⁴			

¹Barricade 65WG may be applied more than once a year as long as the total amount applied is not greater than the maximum application rate per calendar year for the turf species. All applications must be made before weed seeds germinate.

²May be used on newly-sprigged or plugged Bermudagrass at rates not to exceed 0.80 lb/A (0.30 oz/1,000 sq ft). Newly-sprigged or plugged Bermudagrass stolon rooting may be temporarily retarded.

³Use an initial rate of 0.75-1.5 lb/A (0.28-0.55 oz/1,000 sq ft) per application.

⁴To avoid grass injury, do not apply Barricade 65WG to creeping bentgrass mowed at less than 0.5 inch in height.

Weeds Controlled (Turf, Ornamentals)

When used as directed in this label, Barricade 65WG will control the following weeds:

Barnyardgrass Bluegrass, Annual (*Poa annua*)¹ Carpetweed Chickweed, Common² Chickweed, Mouseear (from seed) Crabgrass (Large, Smooth)³ Crowfootgrass Cupgrass, Woolly Foxtails, Annual Goosegrass⁵ Henbit² Itchgrass Johnsongrass (from seed) Junglerice Knotweed² Kochia Lambsquarter, Common Lovegrass Panicum (Texas, Fall, Browntop) Pigweed Purslane, Common Pusley, Florida Rescuegrass⁴ Shepherd's-purse² Signalgrass, Broadleaf Speedwell, Persian Sprangletop Spurge, Prostrate Witchgrass Woodsorrel, Yellow (from seed)

¹In areas where *Poa annua* is a winter annual, apply Barricade 65WG (see Table 1) in August or September to established, non-overseeded turf before *Poa annua* seeds germinate. These timings are approximate. Consult State Extension Service for more specific timing for your area. Also see the section of this label *Poa Annua* Control in Established Bermudagrass Overseeded with Perennial Ryegrass.

²To control this weed, apply Barricade 65WG in late summer, fall, or winter before weed seeds germinate.

³Fall Applications for Spring Crabgrass Control in Cool-Season Grasses: In those areas where the ground freezes in the winter, Barricade 65WG can be applied in the fall at rates of 1.0-1.15 lb/A after the soil temperature falls below 50°F but before the ground freezes. This application will control crabgrass the following spring.
⁴Suppression only.

⁵In many areas a single application of 1.0-2.3 lb/A of Barricade 65WG will control goosegrass. However, under heavy goosegrass pressure and/or an extended growing season, the most effective control may be maintained by making a "split application"

(i.e., two applications) that does not exceed the maximum application rate per calendar year for the turfgrass species.

When to Apply Barricade 65WG After Overseeding Turf

Injury to desirable seedlings is likely if Barricade 65WG is applied before the secondary roots of seedlings are in the second inch of soil (not thatch plus soil). To reduce the potential to injure overseeded turf, wait 60 days after seeding or until after the second mowing, whichever is longer, before applying Barricade 65WG.

When to Overseed After Application – All States*

Barricade 65WG will inhibit the development of turfgrass species overseeded too soon after application. Follow rates and intervals in the table below for best overseeding/reseeding results.

*Note: See exceptions for *Poa annua* Control in Established Bermudagrass Overseeded with Perennial Ryegrass below.

Amount of Barricade 65WG	Interval (Months) Before Overseeding		erseeding
Lb Product/A	North	Transition	South
0.75	4	4	4
1.00	5	4	4
1.15	6	5	5
1.25	_	6	6
1.50	_	7	7
1.75		_	9
2.00			10
2.30		_	12

Poa annua Control in Established Bermudagrass Overseeded with Perennial Ryegrass (Arizona, California, Nevada, and Texas Only)

Use on golf courses (excluding golf course putting greens), lawns, and sod nurseries when overseeding with perennial ryegrass (minimum seeding rate of 350 lb/A).

How Much and When to Apply

Amount to Apply	When to Apply	Expected Control	Use Precautions
0.58-1.0 lb/A	6-8 weeks before ryegrass overseeding Second application: 4-8 weeks after overseeding or when perennial ryegrass roots are in the second inch of soil	1 application for 70% or greater control of <i>Poa</i> <i>annua</i> Second application may enhance control	 Some seedling mortality and temporary reduction in root growth of new seedlings may occur. To reduce the potential for seedling mortality, maintain a moist seedbed with light, frequent irrigation. Make no more than 2 applications per year for this use, and do not exceed a total of 1.3 lb/A per year. Do not make a second application if any injury to the ryegrass is observed after the first application. Do not make a second application unless the product was first applied
			before overseeding.

Control of *Poa annua* in Perennial Ryegrass Overseedings (Alabama, Louisiana, Georgia, Mississippi, North Carolina, South Carolina, and Tennessee Only)

Use this product on golf courses (excluding golf course putting greens) when overseeding with perennial ryegrass only (minimum seeding rate of 350 lb/A).

How Much and When to Apply

Amount to Apply	When to Apply	Expected Control	Use Precautions
0.58-1.0 lb/A	8-10 weeks before ryegrass overseeding	70% or greater	 Some seedling mortality and temporary reduction in root growth of new seedlings may occur. To reduce the potential for seedling mortality, maintain a moist seedbed with light, frequent irrigation. To maximize seedling establishment, use lower rate and/or the maximum time interval before overseeding. To maximize <i>Poa annua</i> control, use higher rate and shorter time interval before overseeding.

CONTAINER, FIELD GROWN, AND LANDSCAPE ORNAMENTALS (INCLUDING CHRISTMAS TREE FARMS)

Application Timing and Information

Barricade 65WG:

- Will not control emerged weeds.
- May be applied to newly-transplanted and established ornamentals as broadcast or over-the-top spray.
- Is most effective when applied to soil free of clods, weeds, and debris such as leaves and mulch.
- Is most effective when the product is activated in the soil before weed seeds germinate and within 14 days after application.
- Is activated when the treated area receives at least 0.5 inch of irrigation or rainfall, or shallow (1 to 2 inches) mechanical incorporation.

Use Precautions

To reduce injury potential:

- In the spring when buds are rapidly growing and expanding, over-the-top application of Barricade 65WG may temporarily injure new growth of desirable plants. To reduce the possibility of injury at this time, wait to apply Barricade 65WG over the top of newly emerged vegetation until it has hardened off, unless your experience indicates that the ornamental plant will not be injured by the over-the-top application.
- After application (immediately for deciduous plants), apply overhead irrigation to wash Barricade 65WG from plant surfaces onto soil (watering plants before application may improve the washing process).

Application Sites and Instructions

Site	Application Instructions
Newly-Transplanted Container or Field Nursery Stock	 Delay application until soil has settled around transplants. Water transplants thoroughly before application. Apply after cuttings form roots and are established. To avoid inhibition of the tissue union, apply before budding/grafting or after buds/grafts have taken.
Established Container, Field Nursery Stock, or Landscape Plants	 Apply at any time as a broadcast, over-the-top, or directed spray.
Landscape (or Ornamental) Plantings	 Apply as a broadcast, over-the-top, or as a directed spray. Delay application to newly-transplanted ornamentals until soil has settled around transplants.
Bare Ground Application for Container Placement	 Apply to soil (including mulch, gravel, wood chips, or other permeable base) upon which containerized ornamentals are placed. After Barricade 65WG is applied, perform shallow cultivation or hand weeding only, to avoid disturbing the herbicide barrier.
In Shadehouses and Uncovered Polyhouses	• After Barricade 65WG is applied, uncovered polyhouses must remain open for at least 7 days and ornamentals must receive 2 irrigations totaling at least ½ inch of water.
Ornamental Bulbs and Perennial Wildflower Plantings	 Barricade 65WG may be applied to bulbs or perennial wildflower species listed in the section, Tolerant Ornamental Species. Apply before or after bulbs emerge but before bulbs bloom and weeds emerge. In wildflowers, a post-emergence herbicide labeled for wildflowers may be needed to control weeds that have already emerged.

Amount to Apply (Broadcast)*	When to Apply	Comments/Instructions
1.0-2.3 lb/A or 0.37-0.83 oz/ 1,000 sq ft	In fall or spring before weeds germinate or after weeds are removed	 Use the higher rate for longer control. Barricade 65WG may be applied more than once per year as long as the total amount of product applied does not exceed 2.3 lb/A per year.

How Much and When to Apply - Container, Field Grown and Landscape Ornamentals

*Note: For band application calculate amount per acre:

<u>Band width in inches</u> x broadcast rate = amount to apply per acre of field Row width in inches

Equivalent Measurements for Barricade 65WG

Lb/A	Oz/1,000 sq ft	Approximate Equivalent – Tablespoons/1,000 sq ft
1.0	0.37	1
1.5	0.55	1.5
2.0	0.74	2
2.3	0.83	2.25

Tank Mixtures For Use On Container, Field Grown and Landscape Ornamentals

Barricade 65WG may be tank mixed with other registered herbicides listed on this label to provide a broader spectrum of weed control or to control emerged weeds. Tank mixes with Barricade 65WG are for use only in states where the tank mix partner(s), application site, and intended use pattern are registered.

Follow the label(s) of the tank mix partner(s) for application rates, timing, weeds controlled, tolerant ornamentals, and specific use precautions and/or restrictions. Before mixing pesticides in the spray tank, test compatibility by mixing the products in a small container first. See the **Compatibility Test** section of this label.

Product Precautions/Instructions Goal[®] (use on conifers only) • Mix with Barricade 65WG for postemergence control of certain broadleaf weeds including malva and filaree. Gallery[®], Princep[®], Pennant[®] • See product labels for weed spectrum and tolerant ornamentals. Touchdown[®] Pro (or other These nonselective tank mix herbicides control • glyphosate based products), most emerged annual broadleaves and grasses. Reward[®], Finale[®] • Take extreme care to prevent tank mixtures with these products from contacting the foliage and stems of turfgrass, trees, shrubs, or other desirable vegetation because desirable vegetation may be severely injured or killed. Apply these tank mixtures as a directed spray and use a shield to prevent spray from contacting foliage of desirable plants. Following instructions on the tank mix partner's label, delay irrigation of the treated area to allow time for the herbicide to be absorbed by weed foliage.

Tank Mix Partners for Barricade 65WG on Ornamentals

Tolerant Ornamental Species - Container, Field Grown, and Landscape Ornamentals

Barricade 65WG will not harm most trees, shrubs, vines, and flowers. The species listed below in Table 2 are tolerant to Barricade 65WG. Barricade 65WG is approved for application, except in California, to the species in Table 3. Barricade 65WG may be applied over-the-top of the listed species.

When plants are under stress (such as heat, drought, or frost damage), some cultivars of listed plants may be sensitive to Barricade 65WG.

Scientific name	Common name
Abies spp.	Fir species** (Balsam, Fraser, Noble, etc.)
Acer palmatum	Japanese Maple
Acer platanoides	Norway Maple***
Actinidia chinensis	Kiwi*
Agapanthus africanus	Lily-of-the-Nile (African Lily)
Arctostaphylos densiflora	Vine Hill Manzanita
Arctotheca calendula	Cape Weed
Aucuba japonica	Japanese Aucuba
Berberis gladwynensis	Barberry
Berberis julianae	Wintergreen Barberry
Berberis mentorensis	Mentor Barberry
Berberis thunbergii	Japanese Barberry
Berberis verruculosa	Warty Barberry
Buxus microphylla	Japanese Boxwood
Callistemon viminalis	Weeping Bottlebrush
Calluna vulgaris	Scotch Heather
Carpobrotus edulis	Hottentot Fig (Ice Plant)
Cassia artemisioides	Feathery Cassia
Ceanothus rigidus	Wild Lilac
Chamaecyparis pisifera	False Cypress
Cleyera japonica	Cleyera
Citrus spp.	Citrus species*
Cornus florida	Flowering Dogwood
Cornus stolonifera	American Dogwood
Cortaderia selloana	Pampas Grass
Cotoneaster apiculatus	Cranberry Cotoneaster
Cotoneaster buxifolius	Cotoneaster
Cotoneaster dammeri	Bearberry Cotoneaster
Cotoneaster microphyllus	Rockspray Cotoneaster
Crataegus spp.	Hawthorne
Cupressus sempervirens	Italian Cypress
Delosperma alba	White Trailing Ice Plant
Dodonea viscosa	Hop Bush
Elaeagnus pungens	Silverberry
Euonymus fortunei	Wintercreeper
Euonymus japonica	Japanese Spindle Tree (Evergreen Euonymus)
Euonymus kiautschovica	Spreading Euonymus
Fatsia japonica	Japanese Aralia
Forsythia intermedia	Border Forsythia
Forsythia viridissima	Greenstem Forsythia
Gardenia jasminoides	Gardenia, Cape-Jasmine
Gladiolus spp.	Gladiolus species**
Hedera helix	English Ivy
Hibiscus	Rose of Sharon**
Hibiscus Rosa-sinensis	Chinese Hibiscus**
llex cornuta	Chinese Holly**
llex crenata	Japanese Holly

 Table 2: Tolerant Ornamental Species - Container, Field Grown, and Landscape

 Ornamentals - All States

Scientific name	Common name
llex opaca	American Holly
llex pernyi	Holly
llex vomitoria	Yaupon Holly
Iris spp.	Iris species**
Jasminium nudiflorum	Winter Jasmine
Juniperus chinensis	Chinese Juniper
Juniperus conferta	Shore Juniper
Juniperus horizontalis	Creeping Juniper
Juglans spp.	Walnut*
Justicia brandegeana	Shrimp Plant
Lagerstromia indica	Crape Myrtle
Ligustrum amurense	Amur Privet
Ligustrum japonicum	Japanese Privet
Ligustrum lucidum	Glossy Privet (Wax-Leaf)
Liriope muscari	Big Blue Lillyturf
Lonicera japonica	Japanese Honeysuckle
Lonicera tatarica	Tatarian Honeysuckle
Magnolia spp.	Magnolia species**
Maleophora luteola	Ice Plant
Malus spp.	Crabapple*
Nandina domestica	Heavenly Bamboo
Narcissus spp.	Narcissus species**
Nerium spp.	Oleander
Olea europaea	Olive*
Ophiopogon japonicus	Mondo Grass**
Osteospermum fruticosum	Trailing African Daisy
Oxydendrum arboreum	Sourwood
Persea Americana	Avocado*
Photinia fraseri	Frasier's Photinia (Redtip)
Picea spp.	Spruce species*** (Colorado Blue, Norway, etc.)
Pieris japonica	Lily-of-the-Valley Shrub
Pinus brutia	Calabrian Pine
Pinus canariensis	Canary Island Pine
Pinus elliottii	Slash Pine
Pinus halepensis	Aleppo Pine
Pinus nigra	Austrian Black Pine
Pinus palustrus	Longleaf Pine
Pinus radiate	Monterey Pine
Pinus strobus	Eastern White Pine
Pinus sylvestris	Scotch Pine
Pinus taeda	Loblolly Pine
Pinus thunbergiana	Japanese Black Pine
Pinus virginiana	Virginia Pine
Pistacia spp.	Pistachio*
Pittosporum rhombifolium	Queensland Pittosporum
Pittosporum tobira	Japanese Pittosporum
Podocarpus macrophyllus	Japanese Yew
Prunus laurocerasus	English Laurel
Prunus spp.	Almond, Apricot, Nectarine, Peach, Plum, and Prune*
Pseudotsuga menziesii	Douglas Fir***
Pyracantha coccinea	Firethorn Scarlet

Scientific name	Common name
Pyracantha fortuneana	Firethorn
Pyracantha koidzumii	Firethorn
Pyrus spp.	Bradford Pear spp.
Quercus rubra	Oak species
Rhaphiolepis indica	Indian Hawthorne
Rhododendron (including Azalea)	'Coral Bells'
	'Fomosa'
	'Hino-crimson'
	'PJM'
	'Roseum Elegans'
Rosa banksiae	Lady Bank's Rose
Rosmarinus officinalis	Rosemary*
Rumohra adiantiformis	Leatherleaf Fern
Santolina virens	
Sedum album	Stonecrop
Syzygium paniculatum	Japanese Boxcherry
Taxus cuspidate	Japanese Yew
Taxus media	Yew
Thuja occidentalis	American Arborvitae
Trachelospermum asiatum	Star Jasmine
Tsuga canadensis	Canada Hemlock
<i>Tulipa</i> spp.	Tulip species
Viburnum japonicum	Japanese Viburnum
Viburnum odoratissimum	Sweet Viburnum
Viburnum plicatum	Japanese Snowball
Viburnum rigidum	Canary Island Viburnum
Viburnum tinus	Laurustinus
Viburnum trilobium	Cranberry Bush
Viburnum wrightii	Leatherleaf Viburnum
Vinca major	Vinca
Vinca minor	Dwarf Periwinkle
Vitis spp.	Grape*
Weigela florida	Old Fashioned Weigela
Yucca aloifolia	Spanish Bayonet
Yucca filamentosa	Yucca, Adam's Needle

*Do not use on food producing trees, vines, or plants. **Not for use on container grown plants. ***Landscape ornamentals only.

Table 3: Tolerant Ornamental Species/Varieties – Container, Field Grown, andLandscape Ornamentals – All States Except CA

Scientific name	Common name	
Abelia grandiflora	Abelia: Sherwood	
Achillea spp.	Yarrow: King Edward	
Agapanthus orientalis		
Akebia quintata	Five-Leaf or Chocolate Vine	
Allium cernuum	Lady's Leek, Nodding Onion	
Anemone hybrida	Japanese Anemone	
Aquilegia spp.	Aquilegia: Red and Gold	
Artemisia spp.	Wormwood; Silver Mound, Castle	
Aster spp.	Aster: Bonny Blue, Purple Dome	
Aster X frikartii		
Athyrium filix-femina	Lady Fern; Fern Lady	
Begonia spp.	Fibrous Begonia: Hardy Grandis	
Bergenia cordifolia		
Boltonia asteroides	Snowbank	
Bougainvillea spp.	Bougainvillea	
Buddleia davidii	Butterfly-Bush (Dwarf Blue); Royal Red	
Callistemon citrinus	Crimson Bottlebrush	
Campanula carpatica	Tussock Bellflower; (White Clips)	
Campis X tagliabuana	Trumpet Creeper, Trumpet Flower, Madame Galen	
Ceratostigma plumbaginoides		
Chrysanthemum nipponicum		
Coreopsis spp.	Coreopsis (Calliopsis): Early Sunrise, Moonbeam	
Crocosmia spp.	Lucifer	
Delosperma spp.	Cooperi Pink	
Delphinium spp.	Larkspur; Blue Elf	
Dianthus deltoides	Dianthus, Maiden Pinks 'Zing'	
Dianthus gratianopolitanus	Cheddar Pink	
Echinacea purpurea	Coneflower, Purple; Magnus	
Forsythia suspensa	Weeping Forsythia	
Gaillardia spp.	Gaillardia, Blanket Flower: 'Goblin'	
Gaura spp.		
Gentiana dahurica	Gentian	
Geranium cinereum	Cranesbill	
Gypsophila repens	Baby's Breath	
Helianthemum spp.	Sunrose	
Hemerocallis spp.	Daylily: Aztec Gold, Stella De Oro, Tender Love	
Heucherella spp.	Coral Bell; Bridget Bloom	
Hibiscus spp.	Mallow; Disco Belle White	
Hosta plantaginea	Hosta, Plantain Lily (Fragrant)	
Hosta sieboldiana	Hosta, 'Searsucker'	
Houttuynia cordata var.variegata		
Hydrangea macrophylla	Bigleaf Hydrangea	
Inula ensifolia		
Iris ensata	Sword-Leaved Iris; Jodlesong	
Iris siberica	Siberian Iris; Cabernet	
Juniperus davurica	Parsoni	
Lagerstromia indica x fauriei	Crape Myrtle; Tuscarora	
Lantana montevidensis	Weeping Lantana	

Scientific name	Common name	
Lavender spp.	Lavender; Munstead	
Leontopodium alpinum	Edelweiss	
Ligustrum sinense	Chinese Privet; Variegata	
Lilium spp.	Lily; Jazz	
Liriope muscari var. variegata	Liriope, Variegated	
Liriope spicata	Liriope, Creeping	
Lobelia cardinalis	Cardinal Flower, Indian Pink	
Loropetalum chinense	Burgundy	
Lythrum spp.	Loosestrife; Modern Pink	
Miscanthus sinensis	Yaku Jima**, Silberfeder**	
Oenothera missourensis	Evening Primrose	
Osmanthus heterophyllus	Osmanthus (False Holly): Gulf Tide	
Paeonia suffruticosa	Tree Peony	
Pennisetum setaceum	Fountain Grass (Dwarf)**	
Perovskia atriplicifolia		
Physostegia virginiana	Dragonhead, False; Vivid	
Quercus shumardii	Oak, Shumard's Red	
Rhaphiolepis umbellata	Yedda Hawthorne	
Rhododendron (including azalea)	'Delaware Valley White'	
	'Flame Creeper'	
	'Girard Crimson'	
	'George L. Tabor'	
	'Wakeiebisu'	
	'White Gumpo'	
Rudbeckia spp.	Black-Eyed Susan: Goldstrum	
Saxifraga spp.	Saxifrage; Purple Dome	
Scabiosa spp.	Pincushion Flower	
Sedum cauticola	Stonecrop; Lidakense	
Sedum dasyphyllum	Stonecrop	
Sedum spurium	Stonecrop; Dragon's Blood	
Spiraea bumalda	Spirea: Anthony Waterer	
Syzygium paniculatum	Australian Brushcherry	
Teucrium spp.	Germander	
Thalictrum dipterocarpum	Meadow Rue	
Veronica spp.	Veronica, Speedwell; Sunny Border	
Viburnum suspensum	Arrowood Viburnum	

**Not for use on container grown plants.

VEGETATION MANAGEMENT

Barricade 65WG may be applied to soil surfaces for preemergence control of many grass and broadleaf weeds in:

- Non-crop areas, including ornamentals (does not include container or field grown ornamentals), and established perennial and wildflower plantings on or surrounding:
 - Managed rights-of-way for transportation systems and utilities including roadways, roadsides, railways, and equipment yards
 - Facilities including substations, tank farms, pumping stations, parking and storage areas, and ungrazed fence rows

Weeds Controlled – Vegetation Management

When used as directed in this label Barricade 65WG will control the following weeds:

- Barnyardgrass Bluegrass, Annual (*Poa annua*)¹ Carpetweed Chickweed, Common¹ Chickweed, Mouseear (from seed) Crabgrass (Large, Smooth)³ Crowfootgrass Cupgrass, Woolly Foxtails, Annual Goosegrass³ Henbit¹ Itchgrass Johnsongrass (from seed) Junglerice Knotweed¹
- Kochia Lambsquarters, Common Lovegrass Panicum, (Texas, Fall, Browntop) Pigweed Purslane, Common Pusley, Florida Rescuegrass² Shepherd's Purse¹ Signalgrass, Broadleaf Speedwell, Persian Sprangletop Spurge, Prostrate Witchgrass Woodsorrel, Yellow (from seed)
- ¹ To control this weed, apply Barricade 65WG in late summer, fall, or winter before weed seeds germinate.
- ² Suppression only.
- ³ Sequential applications may be made as long as the total amount of product applied does not exceed 2.3 lb/A per year. To control weeds, all applications must be made before weed seeds germinate.

Application Timing and Information – Vegetation Management

Barricade 65WG:

- 1. Provides residual preemergence weed control.
- 2. Will not control emerged weeds.
- 3. May be applied to newly transplanted and established ornamentals as a broadcast or over-the-top spray.
- 4. Is most effective when the product is activated in the soil before weed seeds germinate and within 14 days after application.
- 5. Is activated when the treated area receives at least 0.5 inch of irrigation or rainfall or shallow (1-2 inches) mechanical incorporation.
- 6. Is most effective when applied to soil free of clods, weeds, and debris such as leaves and mulch.

Use Precautions – Vegetation Management

To reduce injury potential:

- Direct application of Barricade 65WG to rapidly growing tissue or buds may injure desirable plants. In the spring when buds are rapidly growing and expanding, overthe-top application of Barricade 65WG may temporarily injure new growth of desirable plants. To reduce the possibility of injury at this time, wait to apply Barricade 65WG over the top of newly emerged vegetation until it has hardened off unless your experience indicates that the ornamental plant will not be injured by the over-the-top application.
- 2. After application (immediately for deciduous plants), apply overhead irrigation to wash Barricade 65WG from plant surfaces onto soil. Watering plants before application may improve the washing process.

Amount to Apply (Broadcast)	When to Apply	Comments/Instructions
1.0-2.3 lb/A <i>or</i> 0.37-0.83 oz/ 1,000 sq ft	In fall and/or spring before weeds germinate or after weeds are removed.	 Use the higher rate for longer control. Barricade 65WG may be applied more than once per year as long as the total amount of product applied does not exceed 2.3 lb/A per year.

How Much and When to Apply – Vegetation Management

*Note: For band application calculate amount per acre:

<u>Band width in inches</u> X broadcast rate = amt. to apply/acre of field Row width in inches

Equivalent Measurements for Barricade 65WG

lb/A	oz/1,000 sq ft	Approximate Equivalent Tablespoons/1,000 sq ft
1.0	0.37	1
1.5	0.55	11/2
2.0	0.74	2
2.3	0.83	21⁄4

Application Sites and Use Precautions – Vegetation Management

Site	Use Precautions
Ornamental Trees, Shrubs, Vines	 Apply as a broadcast, over-the-top, or as a directed spray. Delay applications to newly transplanted ornamentals until soil has settled around transplants.
Ornamental Bulbs and Perennial Wildflower Plantings	 May be applied to bulbs or perennial wildflower species listed in the section Tolerant Ornamental Species. Apply before or after bulbs emerge but before bulbs bloom and weeds emerge. In wildflowers a postemergence herbicide labeled for wildflowers may be needed to control weeds that have already emerged.

Tank Mixtures – Vegetation Management

Barricade 65WG may be tank mixed with other registered herbicides listed on this label to provide a broader spectrum of weed control or to control emerged weeds. Tank mixes with Barricade 65WG are for use only in states where the tank mix partner(s), application site and intended use pattern are registered.

Follow the label(s) of the tank mix partner(s) for application rates, timing, weeds controlled, tolerant ornamentals, and specific use precautions and/or restrictions. Before combining tank mix partners in the spray tank test compatibility by mixing the products in a small container. See the **Compatibility Test** section.

Tank Mixing and Application

Product	Precautions/Instructions
Goal [®] (use on conifers only)	 Mix with Barricade 65WG for postemergence control of certain broadleaf weeds including malva and filaree.
Gallery [®] , Princep [®] , Pennant [®]	 See product labels for weed spectrum and tolerant ornamentals.
Touchdown [®] Pro (or other glyphosate-based products) Reward [®] and Finale [®]	 These non-selective tank mix herbicides control most emerged annual broadleaves and grasses. Take extreme care to prevent tank mixtures with these partner products from contacting the foliage and stems of turfgrass, trees, shrubs, or other desirable vegetation because desirable vegetation may be severely injured or killed. Apply these tank mixtures as a directed spray and use a shield to prevent spray from contacting foliage of desirable plants. Following instructions on the tank mix partner's label, delay irrigation of the treated area to allow time for the herbicide to be absorbed by weed foliage.

Tank Mix Partners for Barricade 65WG – Vegetation Management

Tolerant Ornamental Species* - Vegetation Management

*Not for use on container or field grown ornamentals

Barricade 65WG will not harm most trees, shrubs, vines, and flowers. The species listed below in Table 4 are tolerant to Barricade 65WG. Barricade 65WG is approved for application, except in California, to the species in Table 5. Barricade 65WG may be applied over-the-top of the listed species.

When plants are under stress (such as heat, drought, or frost damage) some cultivars of listed plants may be sensitive to Barricade 65WG.

Fir species (Balsam, Fraser, Noble, etc.) Japanese Maple	
Nonway Manle***	
Norway Maple***	
Kiwi**	
Lily-of-the-Nile (African Lily)	
Vine Hill Manzanita	
Cape Weed	
Japanese Aucuba	
Barberry	
Wintergreen Barberry	
Mentor Barberry	
Japanese Barberry	
Warty Barberry	
Japanese Boxwood	
Weeping Bottlebrush	
Scotch Heather	
Hottentot Fig (Ice Plant)	
Feathery Cassia	
Wild Lilac	
False Cypress	
Cleyera	
Citrus species**	
Flowering Dogwood	
American Dogwood	
Pampas Grass	
Cranberry Cotoneaster	
Cotoneaster	
Bearberry Cotoneaster	
Rockspray Cotoneaster	
Hawthorne	
Italian Cypress	
White Trailing Ice Plant	
Hop Bush	
Silverberry	
Wintercreeper	
Japanese Spindle Tree (Evergreen Euonymus) Spreading Euonymus	
Japanese Aralia	
Border Forsythia	
Greenstem Forsythia Gardenia, Cape-Jasmine	
Gladiolus species	
English Ivy	
Rose of Sharon	
Chinese Hibiscus	
Chinese Holly	
Japanese Holly	
American Holly	
Holly Yaupon Holly	

Table 4: - Tolerant Ornamental Species* - Vegetation Management - All States

Scientific name	Common name	
Iris spp.	Iris species	
Scientific name	Common name	
Jasminium nudiflorum	Winter Jasmine	
Juniperus chinensis	Chinese Juniper	
Juniperus conferta	Shore Juniper	
Juniperus horizontalis	Creeping Juniper	
Juglans spp.	Walnut**	
Justicia brandegeana	Shrimp Plant	
Lagerstromia indica	Crape Myrtle	
Ligustrum amurense	Amur Privet	
Ligustrum japonicum	Japanese Privet	
Ligustrum lucidum	Glossy Privet (Wax-Leaf)	
Lirope muscari	Big Blue Lillyturf	
Lonicera japonica	Japanese Honeysuckle	
Lonicera tatarica	Tatarian Honeysuckle	
Magnolia spp.	Magnolia species	
Malephora luteola	lce Plant	
Malus spp.	Crabapple**	
Nandina domestica	Heavenly Bamboo	
Narcissus spp.	Narcissus species	
Narcissus spp. Nerium spp.	Oleander	
Olea europaea	Olive**	
	Mondo Grass	
Ophiopogon japonicus		
Osteospermum fruticosum	Trailing African Daisy	
Oxydendrum arboreum	Sourwood Avocado**	
Persea americana		
Photinia fraseri	Frasier's Photinia (Redtip)	
Picea spp.	Spruce species*** (Colorado Blue, Norway, etc.)	
Pieris japonica	Lily-of-the-Valley Shrub	
Pinus brutia	Calabrian Pine	
Pinus canariensis	Canary Island Pine	
Pinus elliottii	Slash Pine	
Pinus halepensis	Aleppo Pine	
Pinus nigra	Austrian Black Pine	
Pinus palustris	Longleaf Pine	
Pinus radiata	Monterey Pine	
Pinus strobus	Eastern White Pine	
Pinus sylvestris	Scotch Pine	
Pinus taeda	Loblolly Pine	
Pinus thunbergiana	Japanese Black Pine	
Pinus virginiana	Virginia Pine	
Pistacia spp.	Pistachio**	
Pittosporum rhombifolium	Queensland Pittosporum	
Pittosporum tobira	Japanese Pittosporum	
Podocarpus macrophyllus	Japanese Yew	
Prunus laurocerasus	English Laurel	
Prunus spp.	Almond, Apricot, Nectarine, Peach, Plum and Prune**	
Pseudotsuga menziesii	Douglas Fir***	
Pyracantha coccinea	Firethorn Scarlet	
Pyracantha fortuneana	Firethorn	
Pyracantha koidzumii	Firethorn	

Scientific name	Common name	
Pyrus spp.	Bradford Pear spp.	
Quercus rubra	Oak species	
Rhaphiolepis indica	Indian Hawthorne	
Rhododendron (including Azalea)	'Coral Bells', 'Formosa', 'Hino-crimson', 'PJM',	
	'Roseum Elegans'	
Rosa banksiae	Lady Bank's Rose	
Rosmarinus officinalis	Rosemary**	
Rumohra adiantiformis	Leatherleaf Fern	
Santolina virens		
Sedum album	Stonecrop	
Syzygium paniculatum	Japanese Boxcherry	
Taxus cuspidata	Japanese Yew	
Taxus media	Yew	
Thuja occidentalis	American Arborvitae	
Trachelospermum asiaticum	Star Jasmine	
Tsuga canadensis	Canada Hemlock	
Tulipa spp.	Tulip species	
Viburnum japonicum	Japanese Viburnum	
Viburnum odoratissimum	Sweet Viburnum	
Viburnum plicatum	Japanese Snowball	
Viburnum rigidum	Canary Island Viburnum	
Viburnum tinus	Laurustinus	
Viburnum trilobum	Cranberry Bush	
Viburnum wrightii	Leatherleaf Viburnum	
Vinca major	Vinca	
Vinca minor	Dwarf Periwinkle	
Vitis spp.	Grape**	
Weigela florida	Old Fashioned Weigela	
Yucca aloifolia	Spanish Bayonet	
Yucca filamentosa	Yucca, Adam's Needle	

*Not for use on container or field grown ornamentals. **Do not use on food producing trees, vines, or plants. ***Landscape ornamentals only.

Scientific name	Common name	
Abelia grandiflora	Abelia: Sherwood	
Achillea spp.	Yarrow: King Edward	
Agapanthus orientalis		
Akebia quinata	Five-Leaf or Chocolate Vine	
Allium cernuum	Lady's Leek, Nodding Onion	
Anemone hybrida	Japanese Anemone	
Aquilegia spp.	Aquilegia: Red and Gold	
Artemisia spp.	Wormwood; Silver Mound, Castle	
Aster spp.	Aster: Bonny Blue, Purple Dome	
Aster X frikartii		
Athyrium filix-femina	Lady Fern; Fern Lady	
Begonia spp.	Fibrous Begonia: Hardy Grandis	
Bergenia cordifolia		
Boltonia asteroides	Snowbank	
Bougainvillea spp.	Bougainvillea	
Buddleia davidii	Butterfly-Bush (Dwarf Blue); Royal Red	
Callistemon citrinus	Crimson Bottlebrush	
Campanula carpatica	Tussock Bellflower; (White Clips)	
Campis X tagliabuana	Trumpet Creeper, Trumpet Flower; Madame Galen	
Ceratostigma plumbaginoides		
Chrysanthemum nipponicum		
Coreopsis spp.	Coreopsis (Calliopsis): Early Sunrise,	
	Moonbeam	
Crocosmia spp.	Lucifer	
Delosperma spp.	Cooperi Pink	
Delphinium spp.	Larkspur; Blue Elf	
Dianthus deltoides	Dianthus, Maiden Pinks 'Zing'	
Dianthus gratianopolitanus	Cheddar Pink	
Echinacea pupurea	Coneflower, Purple; Magnus	
Forsythia suspensa	Weeping Forsythia	
Gaillardia spp.	Gaillardia, Blanket Flower: 'Goblin'	
Gaura spp.		
Gentiana dahurica	Gentian	
Geranium cinereum	Cranesbill	
Gypsophila repens	Baby's Breath	
Helianthemum spp.	Sunrose	
Hemerocallis spp.	Daylily: Aztec Gold, Stella De Oro, Tender	
	Love	
Heucherella spp.	Coral Bell; Bridget Bloom	
Hibiscus spp.	Mallow; Disco Belle White	
Hosta plantaginea	Hosta, Plantain Lily (Fragrant)	
Hosta sieboldiana	Hosta, 'Searsucker'	
Houttuynia cordata var.variegata		
Hydrangea macrophylla	Bigleaf Hydrangea	
Inula ensifolia		
Iris ensata	Sword-Leaved Iris; Jodlesong	
Iris siberica	Siberian Iris; Cabernet	
Juniperus davurica	Parsoni	

Table 5: - Tolerant Ornamental Species* - Vegetation Management - All StatesExcept CA

Scientific name	Common name	
Lagerstromia indica x fauriei	Crape Myrtle; Tuscarora	
Lantana montevidensis	Weeping Lantana	
Lavender spp.	Lavender; Munstead	
Leontopodium alpinum	Edelweiss	
Ligustrum sinense	Chinese Privet; Variegata	
Lilium spp.	Lily: Jazz	
Lirope muscari var. variegata	Lirope, Variegated	
Lirope spicata	Lirope, Creeping	
Lobelia cardinalis	Cardinal Flower, Indian Pink	
Loropetalum chinense	Burgundy	
Lythrum spp.	Loosestrife; Modern Pink	
Miscanthus sinensis	Yaku Jima, Silberfeder**	
Oenothera missourensis	Evening Primrose	
Osmanthus heterophyllus	Osmanthus (False Holly): Gulf Tide	
Paeonia suffruticosa	Tree Peony	
Pennisetum setaceum	Fountain Grass (Dwarf)**	
Perovskia atriplicifolia		
Physostegia virginiana	Dragonhead, False; Vivid	
Quercus shumardii	Oak, Shumard's Red	
Rhaphiolepis umbellata	Yedda Hawthorne	
Rhododendron (including azalea)	'Delaware Valley White', 'Flame Creeper', 'Girard Crimson', 'George L. Tabor', Wakeiebisu, White Gumpo	
Rudbeckia spp.	Black-Eyed Susan: Goldstrum	
Saxifraga spp.	Saxifrage; Purple Dome	
Scabiosa spp.	Pincushion Flower	
Sedum cauticola	Stonecrop; Lidakense	
Sedum dasyphyllum	Stonecrop	
Sedum spurium	Stonecrop; Dragon's Blood	
Spiraea bumalda	Spirea: Anthony Waterer	
Syzyglum paniculatum	Australian Brushcherry	
Teucrium spp.	Germander	
Thalictrum dipterocarpum	Meadow Rue	
Veronica spp.	Veronica, Speedwell; Sunny Border	
Viburnum suspensum	Arrowood Viburnum	

*Not for use on container or field grown ornamentals. **Landscape ornamentals only.

CONIFER AND HARDWOOD SEEDLING NURSERIES (NON-ORNAMENTAL, FORESTRY USE ONLY) – VEGETATION MANAGEMENT

Barricade 65WG

- 1. Provides residual preemergence weed control in conifer and hardwood seedling nurseries.
- Provides the most effective weed control when the product is activated in the soil by 0.5 inch of irrigation or rainfall before weed seeds germinate and within 14 days after application.
- 3. Should be applied to conifer and hardwood seedling nurseries any time after the soil has settled around newly-transplanted seedlings and liners.

Application Rate				
Site	lb/A	oz/1,000 sq ft	Timing	Comments/Instructions
Conifer and Hardwood Seedling Nurseries	1.0-2.3	0.37-0.84	Apply in fall or spring before weed seeds germinate or after weeds are removed.	 Use higher rate for longer control. More than one application per year is permitted, but do not apply more than 2.3 lb/A per year.
Southern Pine Seedbeds	0.75		Just after seeding and/or a minimum of 3 weeks after most seedlings have shed their seedcoat	 To assist in the establishment of Southern pine seedbeds, apply this product preemergence just after seeding pines. Application after emergence of pine seedlings should not occur until 3 weeks after most seedlings have shed their seedcoat. Mix this product with clean water and broadcast spray at 20 to 40 psi in a minimum of 20 gal of water per treated area. After application, sprinkler irrigate beds with approximately ½ inch of water.
Hardwood Seedbeds: Oak (<i>Quercus</i> spp.), Sweetgum, Green Ash	0.75-1.5		When seedlings are at least 6 weeks old (from time of 50% germination)	 Use higher rate for longer control and when higher weed pressure is anticipated. The lower rate will provide 2 to 3 months of weed control. Broadcast to beds and apply approximately ½ inch of sprinkler irrigation afterwards.

Tank Mixtures – Conifer Seedling Nurseries – Vegetation Management

Barricade 65WG may be tank mixed with other registered herbicides listed on this label to provide a broader spectrum of weed control or to control emerged weeds. Tank mixes with Barricade 65WG are for use only in states where the tank mix partner, application site and intended use pattern are registered.

Follow the label of the tank mix partner for application rates, timing, weeds controlled, tolerant ornamentals, and specific use precautions and/or restrictions. Before combining the tank mix partner in the spray tank, test compatibility by mixing the products in a small container. See the **Compatibility Test** section.

Tank Mixing and Application – Vegetation Management

Tank Mix Partner for Barricade 65WG – Conifer Seedling Nurseries

Product	Precautions/Instructions		
Goal (use on conifers	Mix with Barricade 65WG for postemergence control of		
only)	certain broadleaf weeds including malva and filaree.		

VEGETATION MANAGEMENT (NON-CROP AREAS)

- May be applied to soil surfaces for preemergence control of many grass and broadleaf weeds
- Is most effective when activated by at least 0.5 inch rainfall or irrigation, or shallow incorporation before weed seeds germinate and within 14 days after application.

	Application Rate			
Site	lb/A	oz/1,000 sq ft	Timing	Comments/Instructions
Non Crop Areas, including ornamentals, on or surrounding managed rights- of- way for transportation systems and utilities (including roadways, roadsides, railways, and equipment yards)	1.0-2.3	0.36-0.83	Before weed seeds germinate	 Use higher rate for longer control. This product may be applied more than once per year but do not apply more than 2.3 lb/A per year.
Facilities including substations, tank farms, pumping stations, parking and storage areas, and ungrazed fence rows				

Barricade 65WG may be tank mixed with other registered herbicides to provide a broader spectrum of weed control or to control emerged weeds or brush. Tank mixes

with Barricade 65WG are for use only in states where the tank mix partner(s) are registered for the application site.

Tank Mix Partners with Barricade 65WG – Vegetation Management

Products	Comments		
Touchdown Pro (and glyphosate- based products ¹), Gramoxone [®] , Reward, Predict [®] , Princep, Vanquish [®] , diuron-based products ¹ , Finale, Gallery, Garlon [®] , Goal, Krovar [®] I and II, Oust [®] , Arsenal [®] , Spike [™] , and Telar [®]	 Follow the label(s) of the tank mix partner(s) for application rates, timing, weeds controlled, tolerant ornamentals, and specific use precautions and/or restrictions. Do not mix Barricade 65WG with any product whose label prohibits mixing with another pesticide. 		

¹Products with this chemical as the active ingredient and which are labeled for the same use may be used.

STORAGE AND DISPOSAL

Do not contaminate water, food, or feed by storage and disposal.

Pesticide Storage

Store in original container away from fertilizer, feed, or food stuffs.

Pesticide Disposal

Wastes resulting from the use of this product may be disposed of on site or at an approved waste disposal facility.

Container Handling

Paper bags and boxes: Non-refillable container. Do not reuse or refill this container. Completely empty container into application equipment. Then offer for recycling if available or dispose of empty bag or box in a sanitary landfill, or by incineration, or, if allowed by state and local authorities, by burning. If burned, stay out of smoke.

Plastic jugs: Non-refillable container. Do not reuse or refill this container. Offer for recycling if available. Triple rinse container (or equivalent) promptly after emptying. Triple rinse as follows: Empty the remaining contents into application equipment or mix tank and drain for 10 seconds after the flow begins to drip. Fill the container ¼ full with water and recap. Shake for 10 seconds. Pour rinsate into application equipment or mix tank or store rinsate for later use and disposal. Drain for 10 seconds after the flow begins to drip. Repeat this procedure two more times. Then offer for recycling if available or dispose of container in a sanitary landfill, or by incineration, or, if allowed by state and local authorities, by burning. If burned, stay out of smoke.

Water-Soluble Packets (WSP): Non-refillable container. Do not reuse or refill this container. Offer for recycling if available or dispose of the empty outer foil pouch in the trash as long as the WSP is unbroken.

For minor spills, leaks, or other accidental contamination, follow all precautions indicated on this label and clean up immediately. Take special care to avoid contamination of equipment and facilities during clean up and disposal of wastes. In the event of a major spill, fire, or other emergency, call 1-800-888-8372, day or night.

Chemigation

Do not apply this product through any type of irrigation system.

Barricade®, Pennant®, Princep®, Reward®, Touchdown®, the ALLIANCE FRAME, the SYNGENTA Logo and the PURPOSE ICON are Trademarks of a Syngenta Group Company

Finale® trademark of Bayer AG

Gallery® trademark of Dow AgroSciences

Goal® trademark of Dow AgroSciences LLC

©201X Syngenta

For non-emergency (e.g., current product information), call Syngenta Crop Protection at 1-800-334-9481.

Manufactured for: Syngenta Crop Protection, LLC P.O. Box 18300 Greensboro, North Carolina 27419-8300

SCP 834A

BARRICADE 65WG 834 MAS 0909 AMEND 0619-CL – DI– 6/20/19 000100-00834.20190625.BARRICADE-65-WG-AMEND.JUN2019-CL