INTRODUCING THE

BUGSHU **ROLLUP DOOR SWEEPS**

STOP BUGS BEFORE THEY INVADE













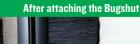








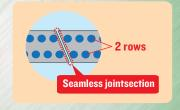






Installing the Bugshut door sweep seals point of entry gaps keeping pests and contaminants out!






BUGSHUT for Steel Rollup Door

Stop bugs before they invade

The brush of the Bugshut door sweep will not obstruct the opening and closing of the shutters and doors, but rather by sealing the gaps between floor, frame and door it proactively prevents unwanted pests and dust from entering your facility. Rather than a post contamination cleanup or management strategy, it keeps contaminants out before they can get in and cause a problem.



SPECIAL FEATURES

- With built in flexibility, the brush holder reduces damage and wear to the brush caused by the repetitive opening and closing of the door
- With a high level of density created by its 2 layers of bristles, the door sweep is not only air tight but also delivers top tier pest control results
- Because the base of the bristles is cut at an angle seal openings are reduced, assuring a high quality seal preventing penetration by unwanted pests and contaminants.
- Because you can just change the brush and not the whole unit the Bughshut is highly cost effective

Product Uses



Insect Repellent: prevents pests from entering from the outside and prevents contamination of products and goods inside



Wind Barrier: keeps hot and cold air from coming in and cooled and heated air from escaping enabling efficient climate control inside a facility



Dust reduction: prevents dusts from entering from the outside .



Snow Barrier: can be used to keep snow from entering shutter casing and causing freezing and short circuiting as can happen during times of heavy night snowfall



Bird barrier: prevents birds from entering or building nests in shutter casing



Sound Barrier: by minimizing the vibration it reduces the sounds of wind rattling and shaking the shutter



Light Barrier: prevents light from shining through the gaps around a shutter keeping out pests that are attracted to light



Leak Barrier: prevents leaking of climatized air from a facility and supports the maintenance stable temperatures within



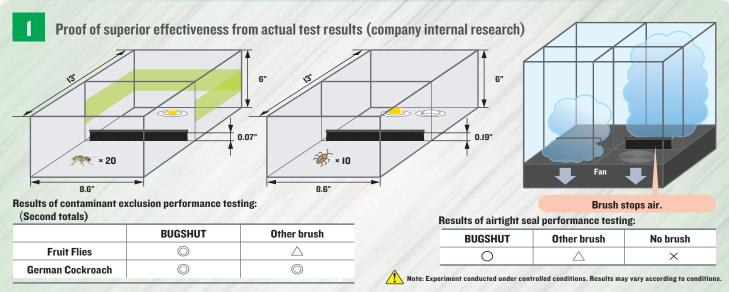
A CAUTION

Due to the nature of the brush's construction and depending on level of usage and environmental conditions the brush can become detached or break. After installation please check the condition of the brush periodically.

- Please be aware that the brush can become detached. Depending on frequency of use and environmental conditions it is possible for the brush to break or become detached.
- In cases where there is no bar or wall on the shutter rollup doors to attach the brush to it may be necessary to purchase a separate additional angle bracket.
- For lightweight manual shutters, to prevent the brush from becoming caught in the slats and damaged or ripped out it will be necessary to attach the brush so that the tips are touching the front side of the slats.
- As the grooves in S and A type slats are quite deep it is possible that slight gaps between the brush and the slats may develop
- For obstacle detective sensor doors, the rollup bottom seating panel may not completely fit back into the shutter casethe lintel.

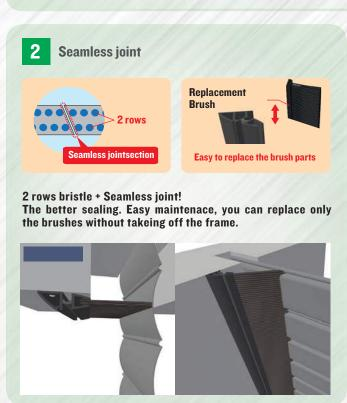


5 Reasons to Choose the **BUGSHUT** Door Sweep



Contaminant Exclusion Test Method (Fruit Flies) - In our testing 20 fruit flies were released into a sealed plastic case measuring W 8.6", L 13" and H 6". that was divided by a plate placed against the floor of the case with a 0.07" gap. A banana was placed on the other side of the plate. In the first test where the case was divided only by the plate 10 flies were able to reach the feed banana. In the second test we used the Bugshut sweep to seal the 0.07" gap under the plate and no flies were able to reach the bait banana.

3



The specially designed brush holder now allows for the Bugshut to be used with sheet shutters

By reducing resistance on the brush when opening and closing the shutters the specially constructed brush holder now allows the unit to be used with sheet shutters as well. We tested the durability of the product by opening and closing the shutter 10,000 times and it proved to have a high level of durability showing little deterioration of the sheet and brush.



Comes with a I-year warranty service

Full Track Record of Successful Use: First targeting mainly the large food manufacturers, the company began selling its protective sealing door sweeps in January of 2000 in Japan. As of June, 2018, over 16,000 of the products had been put into use by major companies across a wide range of industries including manufacturing, service, IT, distribution, public utilities and more. The product has also received excellent performance reviews by the companies who have adopted it.



Replacement brush



BRUSH REPLACEMENT

- The brush will wear out and need to be replaced periodically.
- If the bristles of the brush become old and worn they will not align properly and start to splay open. In this state pests will be able to penetrate the door sweep.



If a gap develops between the shutter and the brush, please replace the unit as soon as possible.







LA OFFICE: 21171 S. Western Ave. Suite 2703, Torrance, CA 90501 PHONE: (424)360-1355

HEADQUARTERS: 1-4-12 Nakano-Cho, Miyakojima-Ku, Osaka, 534-0027 JAPAN **PHONE:** 81-66352-6841 **DISTRIBUTION CENTER:** Rancho Cordova, CA

EMAIL: CS@burrtecusa.com